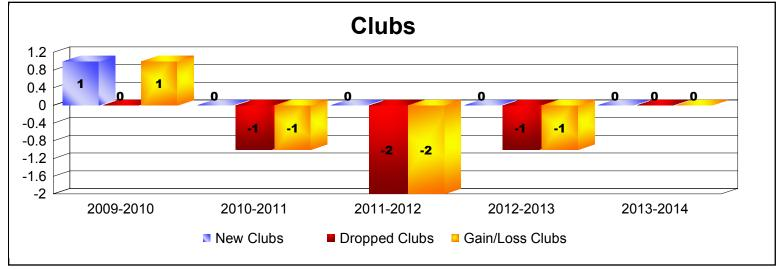
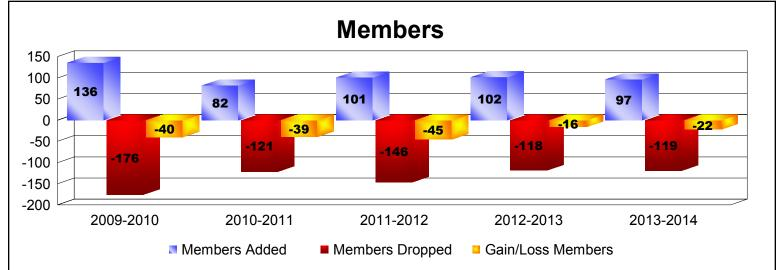
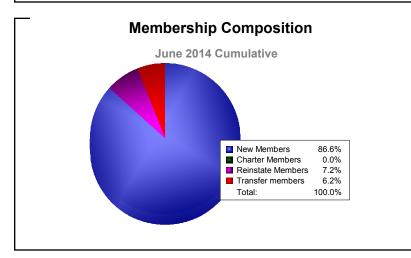
District 32 B

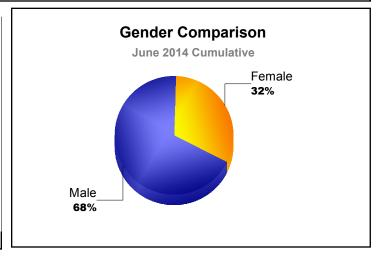
As of June 2014 Cumulative

Year	New Clubs	Dropped Clubs	Gain/ Loss Clubs	New Members	Charter Members	Reinstate Members	Transfer Members	Total Member Added	Total Members Dropped	Gain/ Loss Members
2009-2010	1	0	1	104	27	3	2	136	-176	-40
2010-2011	0	-1	-1	78	0	2	2	82	-121	-39
2011-2012	0	-2	-2	93	0	1	7	101	-146	-45
2012-2013	0	-1	-1	85	0	2	15	102	-118	-16
2013-2014	0	0	0	84	0	7	6	97	-119	-22
Average	0	-1	-1	89	5	3	6	104	-136	-32









MBR0065 Page 1 of 1 9/2/2014 12:32:20PM